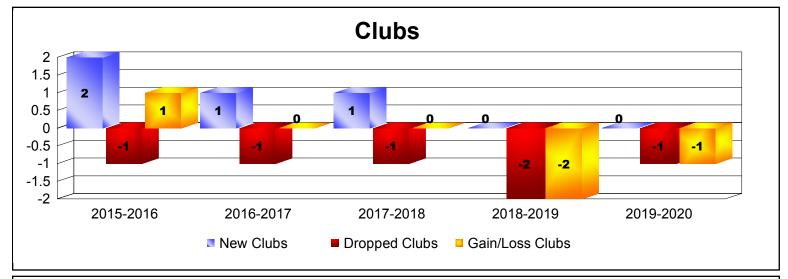
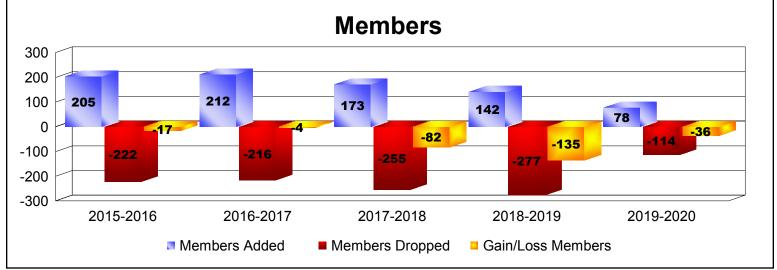
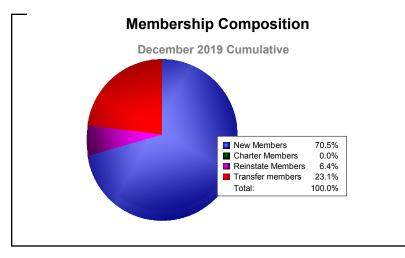
District 103 N

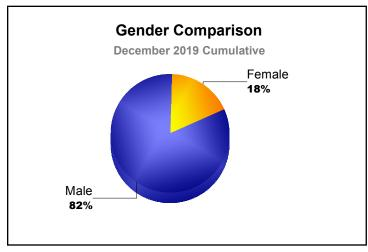
As of December 2019 Cumulative

Year	New Clubs	Dropped Clubs	Gain/ Loss Clubs	New Members	Charter Members	Reinstate Members	Transfer Members	Total Member Added	Total Members Dropped	Gain/ Loss Members
2015-2016	2	-1	1	148	41	9	7	205	-222	-17
2016-2017	1	-1	0	166	29	4	13	212	-216	-4
2017-2018	1	-1	0	121	21	6	25	173	-255	-82
2018-2019	0	-2	-2	119	0	6	17	142	-277	-135
2019-2020	0	-1	-1	55	0	5	18	78	-114	-36
Average	1	-1	0	122	18	6	16	162	-217	-55









MBR0065 Page 1 of 1 1/6/2020 4:32:16AM